

### **G1-BLOCK,UTTAM NAGAR**

#### **HOLIDAYS HOMEWORK SESSION-2019-20**

#### **Dear Parents**

- 1. The students of class I to IV are given home work of English, Hindi, Maths and EVS, students from class V to IX are given homework of English, Hindi, Maths, Science and Social Studies. Each subject contains 10 marks and these marks will be added in first term exams.
- 2. Written work must be done on ruled sheets and drawing painting, pasting work on 25 X 20 cm drawing sheets.
- **3.** Students of Pre-school and Pre-primary are required to do the practice work in 3-1 copy.
  - The school will be closed from Wednesday, 17<sup>th</sup> May 2019 and reopen on Monday 1<sup>st</sup> July 2019.
  - ➤ Holidays homework will be collected for checking on 1<sup>st</sup> and 2<sup>nd</sup> July 2019.



**G1-BLOCK,UTTAM NAGAR** 

#### **HOLIDAYS HOMEWORK SESSION-2019-20**

**CLASS - PRE PRIMARY- B** 

#### **ENGLISH:**

- a) Visit to a shop and make a list on objects
- b) you see there -:
- c) Write five times names of months and Weeks.
- d) Write ten words sound of A, E, I, O, U.

#### **MATHS:**

- a) Make a colourful chart of different shapes.
- **b)** (Triangle, Rectangle, Square, Circle)
- c) Write numbers name 1 to 40 and counting
- d) 1to 100 and reverse counting 100 to 1.
- e) Write Tables 5 to 10 one time

#### **EVS**:

- a) Paste 10 types of houses pictures with their names.
- **b)** Paste 10 pictures of action words with their names.
- c) Paste 10 pictures of wild animals with their names.
- d) Paste 10 pictures of fruits and dry fruits with their names.
- e) Paste 10 pictures of parts of computer with their name.

### हिंदी:

- क) किसी बगीचे या अन्य किसी स्थान का भ्रमण करे व
- ख) वहाँ पर देखे गए फूलो, पेड़ो, पौधों का चित्र बनाएं |
- ग) आ , इ , ई, उ ,ऊ ,ऐ की मात्रा के दस दस शब्द लिखो |



#### **WORKSHEET - ENGLISH**

NAME - \_\_\_\_\_ CLASS - PRE PRIMARY- B

# Write the missing letters.



.... irl



..... un



..... at



.... er



.... og



..... ey



..... ak



.... ug




..... p




..... nkpot

# Draw a line between the 2 Rhyming word - pictures



# Odd One Out

# Circle the odd one out.



















**WORKSHEET - MATHS** 

NAME - \_\_\_\_\_ CLASS – PRE PRIMARY- B

### WRITE MISSING NUMBER

1		3		5	6		8	9	10
11	12		14	15		17		19	20
21		23	24		26	27		29	30
31		33		35	36	37	38		40
41	42		44	45		47		49	50

Greater Than, bess Than, or Equal




# गुडविल पब्लिक स्कूल

## कार्यपत्रिका - हिंदी

नाम - \_\_\_\_\_ कक्षा- प्री प्राइमरी – बी

		अ	वर्णम् से :				A	K
वर्णम	ाला पूरी	करें :-						1
अ			ई		-		5	
ए				-	अं		S	
क					ङ		0	
	छ	ज		-	ઞ	8		
				ढ	ण	3	1	
त					न		1	5
Ч						A	7 90	6
	_			व		1	/	
श				_	#	W)	Call	1



## ई की मात्रा के शब्दों को जोड़कर लिखो I